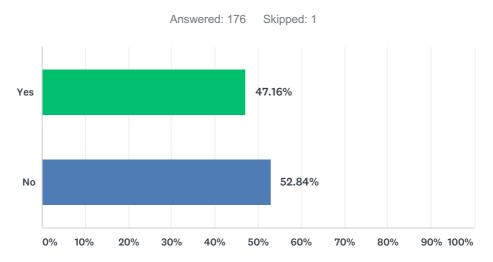
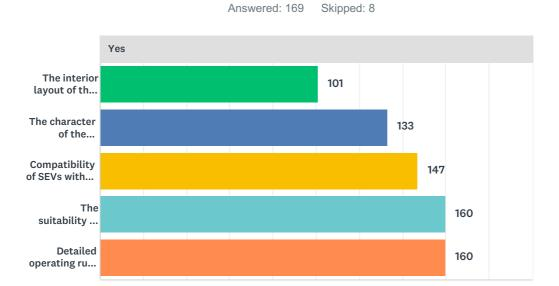
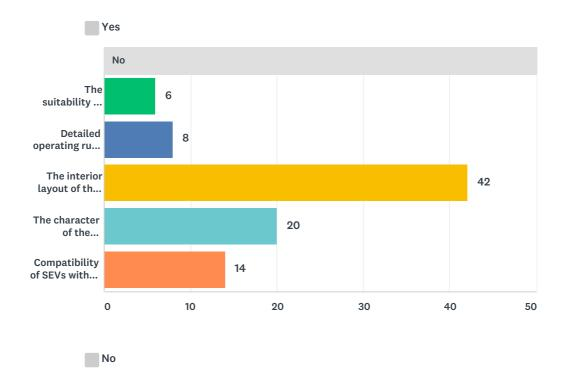
## Q1 Should Moray Council license SEVs?

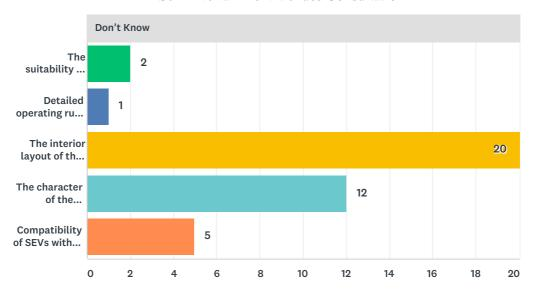


ANSWER CHOICES	RESPONSES	
Yes	47.16%	83
No	52.84%	93
TOTAL		176

# Q2 If Moray Council chooses to Licence SEVs and adopts an SEV policy please indicate below which issues the policy should address:







#### Don't Know

Yes		
	YES	TOTAL
The interior layout of the premises and the facilities	100.00% 101	101
The character of the localities and their compatibility with SEV	100.00% 133	133
Compatibility of SEVs with particular neighbourhood uses	100.00% 147	147
The suitability of the applicant and those connected to them to own and manage a SEV	100.00% 160	160
Detailed operating rules for the management of a SEV if a licence is granted	100.00% 160	160
No		
	NO	TOTAL
The suitability of the applicant and those connected to them to own and manage a SEV	100.00% 6	6
Detailed operating rules for the management of a SEV if a licence is granted	100.00% 8	8
The interior layout of the premises and the facilities	100.00% 42	42
The character of the localities and their compatibility with SEV	100.00% 20	20
Compatibility of SEVs with particular neighbourhood uses	100.00% 14	14
Don't Know		
	DON'T KNOW	TOTAL
The suitability of the applicant and those connected to them to own and manage a SEV	100.00% 2	2
Detailed operating rules for the management of a SEV if a licence is granted	100.00%	1
The interior layout of the premises and the facilities	100.00% 20	20
The character of the localities and their compatibility with SEV	100.00% 12	12

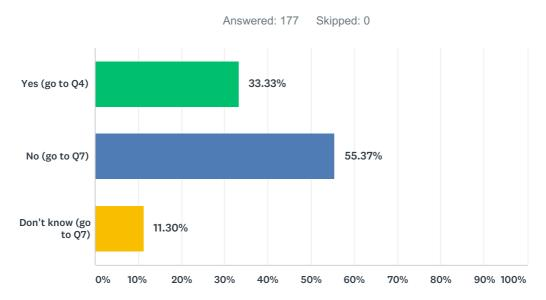
Compatibility of SEVs with particular neighbourhood uses

100.00% 5

5

5

Q3 In general, are there any localities within Moray that you consider to be appropriate for Sexual Entertainment venues? (the term "localities" refers to local areas or neighbourhoods, which you might think of as areas such as Keith, Fochabers, Garmouth etc.)

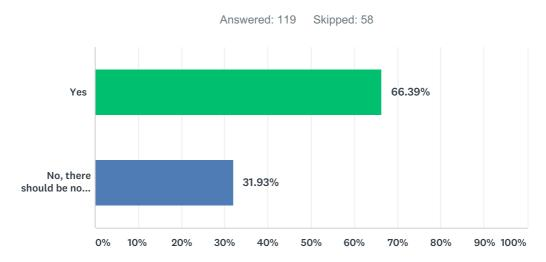


ANSWER CHOICES	RESPONSES	
Yes (go to Q4)	33.33%	59
No (go to Q7)	55.37%	98
Don't know (go to Q7)	11.30%	20
TOTAL		177

Q4 Which localities within Moray do you consider appropriate for Sexual Entertainment Venues? Please be as specific as possible.

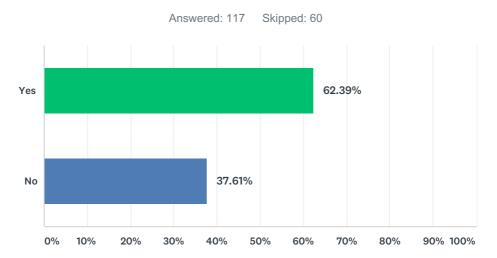
Answered: 108 Skipped: 69

Q5 Moray Council has the power to set a maximum number of Sexual Entertainment Venues for individual localities within Moray. This number could be zero. Do you think that the Council should set a figure for the maximum number of SEVs within any particular locality?



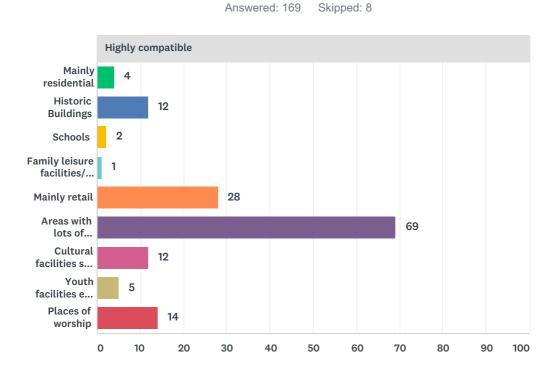
ANSWER CHOICES	RESPONSES	
Yes	66.39%	79
No, there should be no limits set	31.93%	38
TOTAL		119

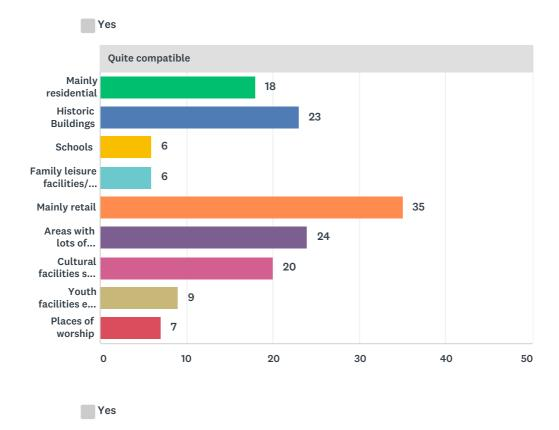
# Q6 Are there any localities within Moray that you consider to be inappropriate for Sexual Entertainment Venues?

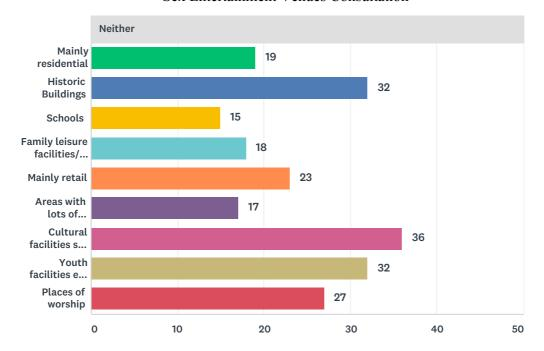


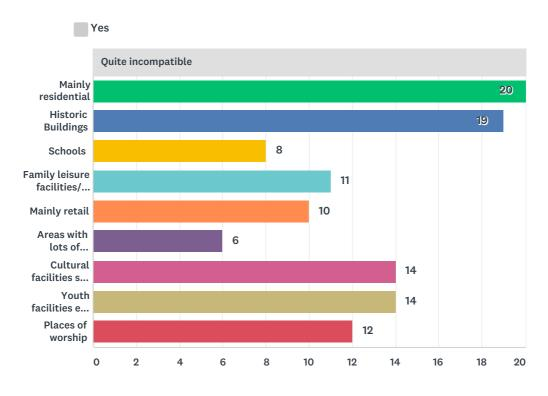
ANSWER CHOICES	RESPONSES	
Yes	62.39%	73
No	37.61%	44
TOTAL		117

Q7 We would like your views on whether SEVs should be allowed to open near particular areas and types of building. Please state how compatible an SEV would be near to the following types of area or building.

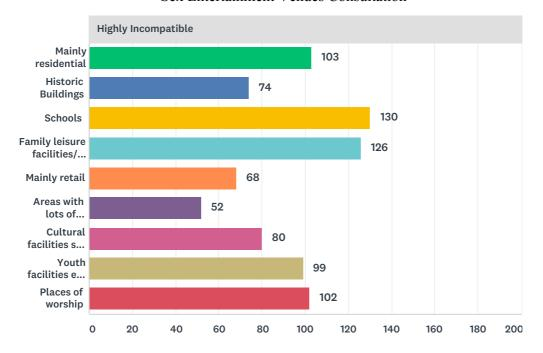








Yes



Yes

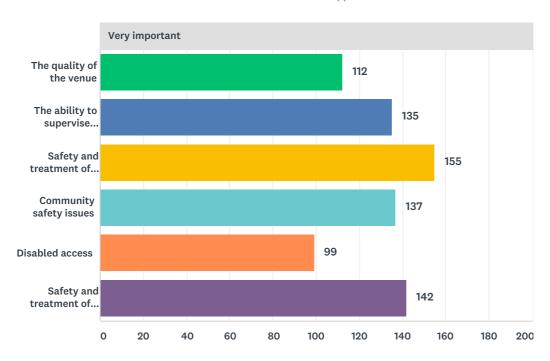
Highly compatible		
	YES	TOTAL
Mainly residential	100.00%	
	4	4
Historic Buildings	100.00%	
	12	12
Schools	100.00%	
	2	2
Family leisure facilities/ children's play areas	100.00%	
	1	1
Mainly retail	100.00%	
	28	28
Areas with lots of night-time entertainment.	100.00%	
	69	69
Cultural facilities such as galleries and museums	100.00%	
	12	12
Youth facilities e.g. youth hostels	100.00%	
	5	5
Places of worship	100.00%	
	14	14
Quite compatible		
	YES	TOTAL
Mainly residential	100.00%	
	18	18
Historic Buildings	100.00%	
	23	23
Schools	100.00%	
	6	6
Family leisure facilities/ children's play areas	100.00%	
	6	6
Mainly retail	100.00%	
	35	35

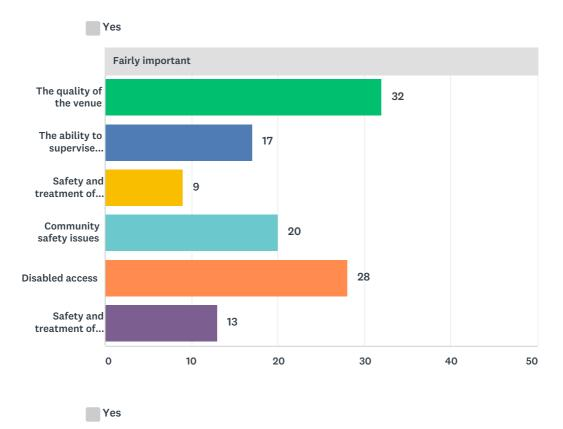
Areas with lots of night-time entertainment.	100.00% 24	24
Cultural facilities such as galleries and museums	100.00% 20	20
Youth facilities e.g. youth hostels	100.00%	9
Places of worship	100.00%	7
Neither		
	YES	TOTAL
Mainly residential	100.00% 19	19
Historic Buildings	100.00% 32	32
Schools	100.00% 15	15
Family leisure facilities/ children's play areas	100.00% 18	18
Mainly retail	100.00% 23	23
Areas with lots of night-time entertainment.	100.00% 17	17
Cultural facilities such as galleries and museums	100.00% 36	36
Youth facilities e.g. youth hostels	100.00% 32	32
Places of worship	100.00% 27	27
Quite incompatible		
	YES	TOTAL
Mainly residential	100.00% 20	20
Historic Buildings	100.00% 19	19
Schools	100.00%	8
Family leisure facilities/ children's play areas	100.00% 11	11
Mainly retail	100.00%	10
Areas with lots of night-time entertainment.	100.00%	6
Cultural facilities such as galleries and museums	100.00%	14
V. d. t. 292 d. L ( ).	100.00%	14
Youth facilities e.g. youth hostels	14	14
Youth facilities e.g. youth hostels  Places of worship	14 100.00% 12	12
	100.00%	
Places of worship	100.00%	

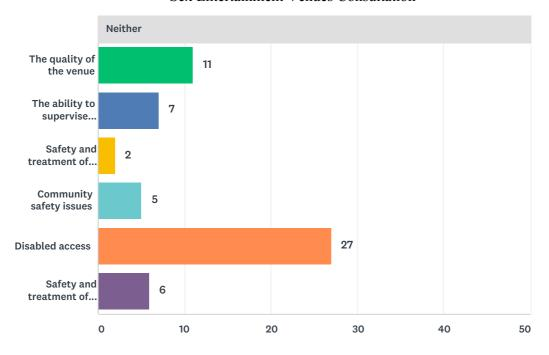
Historic Buildings	100.00%	
•	74	74
Schools	100.00%	
	130	130
Family leisure facilities/ children's play areas	100.00%	
	126	126
Mainly retail	100.00%	
	68	68
Areas with lots of night-time entertainment.	100.00%	
<b>3</b>	52	52
Cultural facilities such as galleries and museums	100.00%	
-	80	80
Youth facilities e.g. youth hostels	100.00%	
	99	99
Places of worship	100.00%	
·	102	102

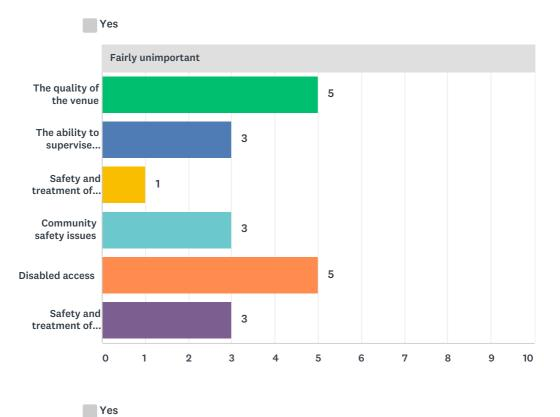
## Q8 How important are each of the following features in deciding whether or not to grant a licence for a Sexual Entertainment Venue?

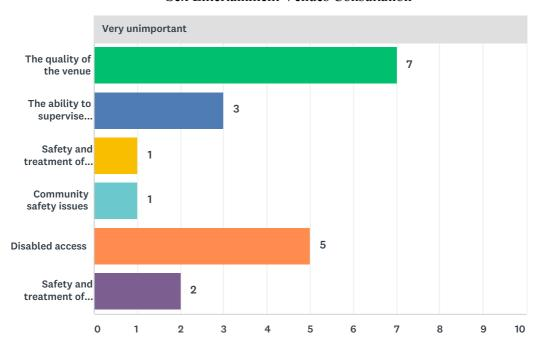










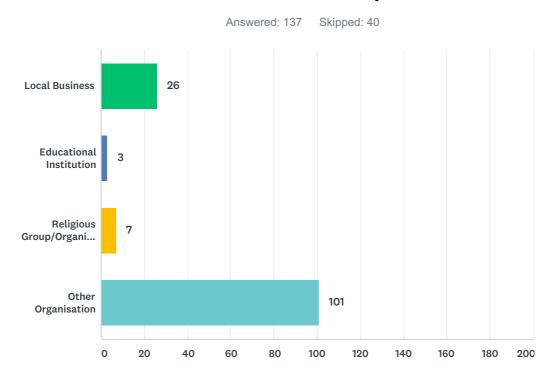


Yes

Very important		
	YES	TOTAL
The quality of the venue	100.00% 112	112
The ability to supervise activities in the premises	100.00% 135	135
Safety and treatment of the men and women working in SEVs	100.00% 155	155
Community safety issues	100.00% 137	137
Disabled access	100.00% 99	99
Safety and treatment of customers	100.00% 142	142
Fairly important		
	YES	TOTAL
The quality of the venue	100.00% 32	32
The ability to supervise activities in the premises	100.00% 17	17
Safety and treatment of the men and women working in SEVs	100.00% 9	(
Community safety issues	100.00% 20	20
Disabled access	100.00% 28	28
Safety and treatment of customers	100.00% 13	1:
Neither		
	YES	TOTAL
The quality of the venue	100.00% 11	11

The ability to supervise activities in the premises	100.00% 7	7
Safety and treatment of the men and women working in SEVs	100.00%	2
Community safety issues	100.00%	5
Disabled access	100.00%	27
Safety and treatment of customers	100.00%	6
Fairly unimportant	0	0
	YES	TOTAL
The quality of the venue	100.00% 5	5
The ability to supervise activities in the premises	100.00%	3
Safety and treatment of the men and women working in SEVs	100.00%	1
Community safety issues	100.00%	3
Disabled access	100.00%	5
Safety and treatment of customers	100.00%	
Very unimportant	3	3
	YES	TOTAL
The quality of the venue	100.00% 7	7
The ability to supervise activities in the premises	100.00%	3
Safety and treatment of the men and women working in SEVs	100.00%	1
Community safety issues	100.00%	1
Disabled access	100.00%	
Safety and treatment of customers	100.00%	5
•	2	2

### Q9 Please state whether you are a

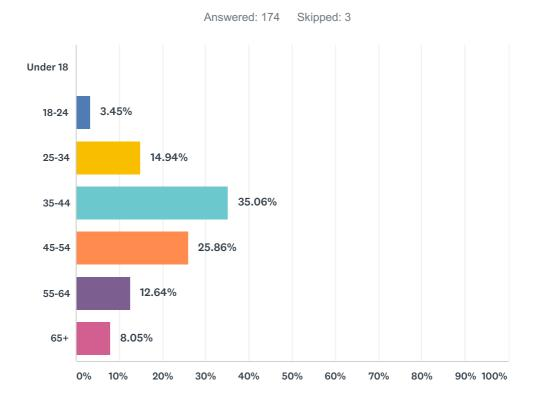


ANSWER CHOICES	RESPONSES	
Local Business	18.98%	26
Educational Institution	2.19%	3
Religious Group/Organisation	5.11%	7
Other Organisation	73.72%	101
TOTAL		137

## Q10 Please provide the first half of your postcode:-

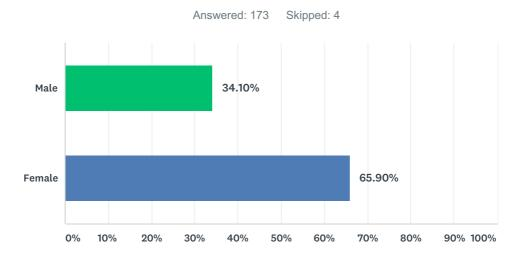
Answered: 169 Skipped: 8

### Q11 What was your age last birthday?



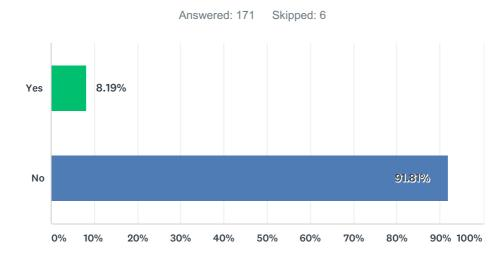
ANSWER CHOICES	RESPONSES	
Under 18	0.00%	0
18-24	3.45%	6
25-34	14.94%	26
35-44	35.06%	61
45-54	25.86%	45
55-64	12.64%	22
65+	8.05%	14
TOTAL		174

## Q12 Are you male or female?



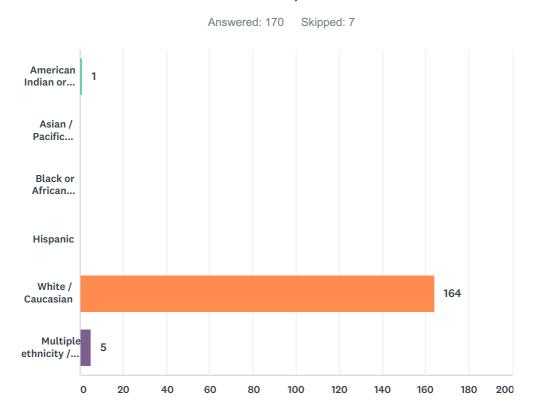
ANSWER CHOICES	RESPONSES	
Male	34.10%	59
Female	65.90%	114
TOTAL		173

## Q13 Do you consider yourself to be disabled?



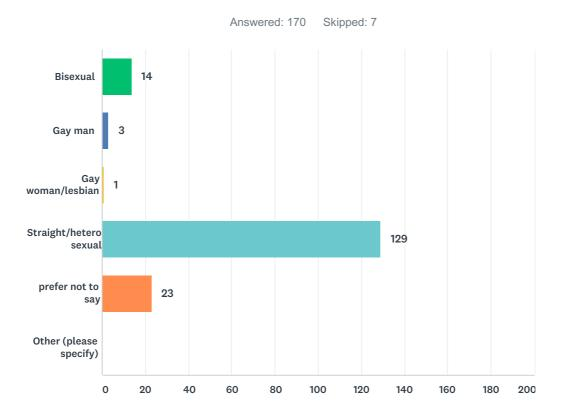
ANSWER CHOICES	RESPONSES	
Yes	8.19%	14
No	91.81%	157
TOTAL		171

# Q14 Which race/ethnicity best describes you? (Please choose only one.)



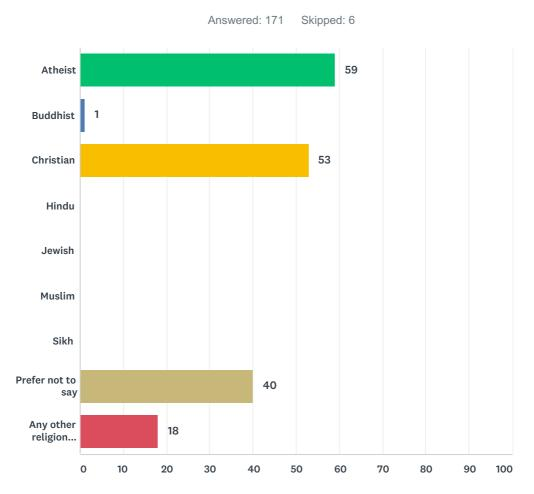
ANSWER CHOICES	RESPONSES	
American Indian or Alaskan Native	0.59%	1
Asian / Pacific Islander	0.00%	0
Black or African American	0.00%	0
Hispanic	0.00%	0
White / Caucasian	96.47%	164
Multiple ethnicity / Other (please specify)	2.94%	5
TOTAL		170

## Q15 Sexual orientation: Which of the following best describes your sexual orientation?



ANSWER CHOICES	RESPONSES	
Bisexual	8.24%	14
Gay man	1.76%	3
Gay woman/lesbian	0.59%	1
Straight/heterosexual	75.88%	29
prefer not to say	13.53%	23
Other (please specify)	0.00%	0
TOTAL	17	70

# Q16 Faith: What is your religion, faith or belief even if you are not currently practicing?



ANSWER CHOICES	RESPONSES	
Atheist	34.50%	59
Buddhist	0.58%	1
Christian	30.99%	53
Hindu	0.00%	0
Jewish	0.00%	0
Muslim	0.00%	0
Sikh	0.00%	0
Prefer not to say	23.39%	40
Any other religion (please specify)	10.53%	18
TOTAL		171